

Installation Instructions

Installation Instructions



DUCATI PANIGALE LOWER RADIATOR GUARD

Product Reference - 10054

Kit Contents

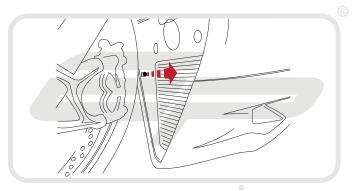
- A 1 x Radiator Guard
- B 1 x Neoprene Foam
- © 2 x M5 16 Socket Button Head Screws



R



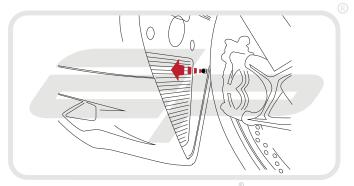




PERFORMANCE



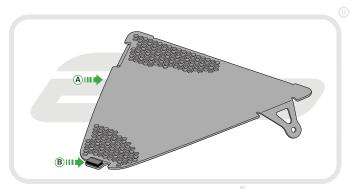








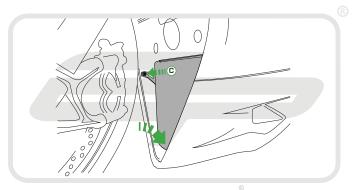








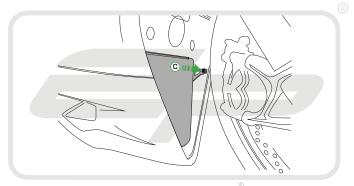


















ESSENTIAL CHECKS /



It is recommended that periodic inspections are made to ensure that dirt and debris have not become trapped between the guard and the radiator/oil cooler. Such dirt and debris would reduce the cooling efficiency of the radiator/oil cooler.

It is recommended that periodic inspections are made to ensure that all fixings are fully tightend.





www.evotech-performance.com